MANUFACTURED IN-HOUSE

CHARLESTON, SC



Custom Millwork, Exceptional Craftsmansbip.







7225 PEPPERMILL PKWY, N CHARLESTON, SC 29418 Office 843.746.8540 • Fax 843.745.2314 • office@mwmillworks.com W W W. M W M I L L W O R K S . C O M



7225 PEPPERMILL PARKWAY • NORTH CHARLESTON, SC 29418

Welcome to MW Millworks; locally owned and operated. We are manufacturers of high quality windows, doors, shutters, turnings and a wide range of custom millwork. With a dedication to historic preservation and restoration, we have taken pride in serving downtown Charleston and surrounding areas for the past 29 years.

Our many years of millwork experience and versatile machinery allows us to reproduce virtually any custom millwork. With a multitude of patterns and the ability to grind our own profiles, we can match any moulding, custom door or window profile. We also have the capability to run straight, round or elliptical patterns. Whether it be an existing piece of millwork or a detailed drawing, we can match it.

Using historically accurate joinery combined with modern tools and hardware, we can satisfy our customers' every need. We manufacture solid porch columns, balusters and handrails. We reproduce historic interior and exterior doors, as well as double hung and casement windows. We manufacture DP (Design Pressure) 50 entrance units, both inswing and outswing, in our North Charleston facility. Solid hardwood louvered and panel shutters and custom architectural millwork of all kinds are also manufactured here.

With quality craftsmanship and a strong dedication to customer service, we are qualified to meet all your custom millwork needs at faster than industry standard lead times.

Please visit our website to browse our many projects throughout the greater Charleston area.

MWMILLWORKS.COM







DOORS















DOORS (CONTINUED)


GATES





MW MILLWORKS manufactures interior and exterior doors, as well as door units. With a variety of profiles, panels, glass and wood species, the possibilities are limitless. Virtually any size and design are available, as well as custom design pressure (DP50) door units.














WINDOWS














MW MILLWORKS offers solid wood sash in any size and orientation. We manufacture louvered and raised panel shutters, along with complete window units. We can replicate any sash, shutter or window unit from an existing sample or detailed drawing with the highest quality in mind. We also offer several glass and glazing options to suit energy efficiency, code regulations and restoration integrity.



STOREFRONTS








MANUFACTURED IN-HOUSE // CHARLESTON, SC Office 843.746.8540 // Fax 843.745.2314 // office@mwmillworks.com WWW.MWMILLWORKS.COM

OUR VERSATILITY allows us to create all kinds of custom millwork. We have manufactured many custom storefronts all around Downtown Charleston, Mt. Pleasant, and Kiawah's FreshfieldVillage. Let our craftsmanship, quality, and attention to detail help attract customers to your retail space with a custom storefront from MW





SHUTTERS







MADE TO STAND THE TEST OF TIME.

We manufacture solid hardwood shutters made of the highest quality materials. Available in a variety of custom shapes, sizes and styles.





CUSTOM IMPACT RATED DOORS Manufactured In House!





HLS® 9000 Features & Benefits

- · Stainless Steel is highly corrosion resistant
- Retractable hooks create a clean look on the door and jamb when open.
- Two point locking system allows for optimum locking point contact with the jamb to assure passing the most stringent forced entry testing.
- Mishandling device prevents retractable hoods from accidentally firing and potentially damaging the hardward. door or frame.
- Manual lock operation eliminates inadvertent locking of the door.
- Limited Lifetime Mechanical Warranty
- Available in 30 mm and 35 mm backset
- Full-length faceplate available to cover continuous.
- Faceplate with radius at top and bottom available for simplified door edge preparation on tall doors.
- Easity adjustable strikes help solve the problem of door panel movement or settling of the house
- Exceeds the current 100,000 operational cycle testing requirements.

0

IVES. SB453 Surface Bolts

- Surface bolt has 1-3/16" throw for maximum security
- Strong tension springs prevent creep
- Ideal for all types of doors
- Available 8" and 12" lengths

Certifications

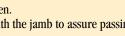
- Meets ANSI A156.16 L84161
- UL Listed for 3 hour fire doors, up to 10'

Material Substrate

- · Heavy duty steel
- Available accessory items • Sex bolts
- Thru bolts (machine screws with cap nuts) not intended for use as security screws



Multipoint Swing Door Hardware Edition 6



Sliding Door Trim Features & Benefits

- Solid brass forged handles and backplates.
- Single design theme means corresponding finishes and styles for both sliding and hinged doors
- Spring assist for easy locking of the system.
- Locked or unlocked status of the door can be easily seen from a distance due to 90 degree cylinder operation.
- Matching dummy trim available for passive panel door.
- · Resista® finishes have a limited Lifetime Finish Warranty.

• Units packed with standard wood screws and machine screws to meet most field conditions • Units packed with both a universal top strike (US) and a mortise bottom strike (MS)

Dimensions

• Bar: 3/4" wide x 1/4" thick

- Overall width: 2-1/32'
- Overall projection: 1-5/16"
- Top Strike: 1-1/2" wide x 1-1/2" long x 3/16" thick
- Bottom Strike: 1-5/8" wide x 3-1/2" long x 1/8" thick





CUSTOM INTERIOR DOORS POPLAR • SAPELE • CHERRY • AND MORE

MW MILLWORKS continues to provide premium product performance at an extrordinary value. Now, solid interior doors featuring sturdy construction and classic detailing are available in quantities to suit your needs. We proudly use Precision CNC machinery and other state-of-the-art equipment to product our custom products. So regardless of the amount or species you choose, you'll receive doors that are built to last.





- 1-3/8" or 1-3/4" thick
- Engineered styles
- Solid core or finger-jointed core
- Reinforced dowel construction

MULTIPLE PANEL OPTIONS

- Raised panel
- Flat panel

MULTIPLE PROFILES

- OG sticking
- 1/4" round
- Custom



COUNTERS





SOLID HARDWOOD **COUNTERS MILLED FROM** ANY WOOD SPECIES.

CUSTOM MOULDING

INTERIOR TRIM

CASING WINDOW STOOL **BACK BANDS** CROWN MOULDING BASE MOULDING CHAIR RAIL TONGUE & GROOVE STAIR NOSING PANEL MOLD / BASE CAPS PLINTH

EXTERIOR TRIM

BED MOULDING HAND RAIL EXTERIOR CASING COVES EXTERIOR SILL (WINDOW / DOOR) SIDING EXTERIOR RAIL SYSTEM **BEADED STOCK**

MISC.

ROUND EDGE & FULL ROUND MOULDING TRIM BAR RAIL

DOOR & WINDOW

COPE & STICK STICKING RAISED PANEL T-ASTRAGAL

TURNINGS

BALUSTERS COLUMNS

> MANUFACTURED IN-HOUSE // CHARLESTON, SC Office 843.746.8540 // Fax 843.745.2314 // office@mwmillworks.com WWW.MWMILLWORKS.COM

We manufacture solid wood turnings to match any design from 1 inch to 11 1/2 feet in length and 1/2 inch to 16 inches in diameter. Columns, balusters, newels and other turnings are available in any species with the highest quality and craftsmanship.

FOR MORE INFORMATION ON OUR PRODUCTS,

CALL 843-746-8540

TO ORDER OUR CUSTOM MOULDING CATALOG.

All profiles in our catalog can be run in a variety of wood species to accommodate your project needs.

Call for pricing.

CUSTOM MILLWORK INCLUDES:

- MOULDINGS
- WINDOWS
- SHUTTERS
- DOORS
- TURNINGS





MANUFACTURED IN-HOUSE

CHARLESTON, SC

Custom Millwork, Exceptional Craftsmansbip.

 $W\,W\,W.\,M\,W\,M\,I\,L\,L\,W\,O\,R\,K\,S\,.\,C\,O\,M$ Office: 843.746.8540 // fax: 843.745.2314 // office@mwmillworks.com